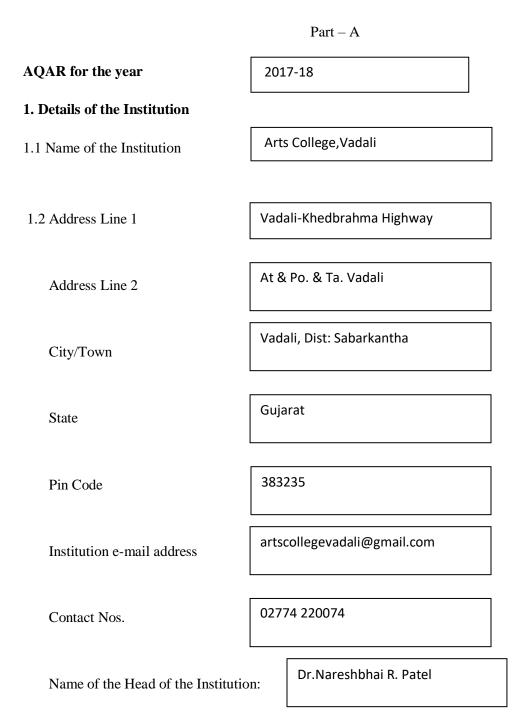
The Annual Quality Assurance Report (AQAR) of the IQAC

All NAAC accredited institutions will submit an annual self-reviewed progress report to NAAC, through its IQAC. The report is to detail the tangible results achieved in key areas, specifically identified by the institutional IQAC at the beginning of the academic year. The AQAR will detail the results of the perspective plan worked out by the IQAC. (*Note: The AQAR period would be the Academic Year. For example, July 1, 2012 to June 30, 2013*)



Tel. No. with STD Code:				
Tel. No. with STD Code.	02774 220074			
Mobile:	9879584892			
Name of the IQAC Co-ordinator:	Mr.Dharmesh A. Mehta			
Mobile:	9737270909			
IQAC e-mail address:	dharmeshmehta1972@gmail.com			
1.3 NAAC Track ID (For ex. MHCOGN 18879) OR 1.4 NAAC Executive Committee No. & Date: (For Example EC/32/A&A/143 dated 3-5-2004. This EC no. is available in the right corner- bottom of your institution's Accreditation Certificate)				
1.5 Website address:	www.artscollegevadali.edu			
Web-link of the AQAR: www.artscollegevadali.edu/AQAR2017-18				
For ex. http://www.lad	lykeanecollege.edu.in/AQAR2012-13.doc			

1.6 Accreditation Details

S1 No	Cycela	Crada	e CGPA	Year of	Validity
Sl. No.	Cycle	Grade		Accreditation	Period
1	1 st Cycle	С	1.89	2008	4 Years
2	2 nd Cycle				
3	3 rd Cycle				
4	4 th Cycle				

1.7 Date of Establishment of IQAC : DD/MM/YYYY

20-06-2008

1.8 Details of the previous year's AQAR submitted to NAAC after the latest Assessment and Accreditation by NAAC ((for example AQAR 2010-11submitted to NAAC on 12-10-2011)

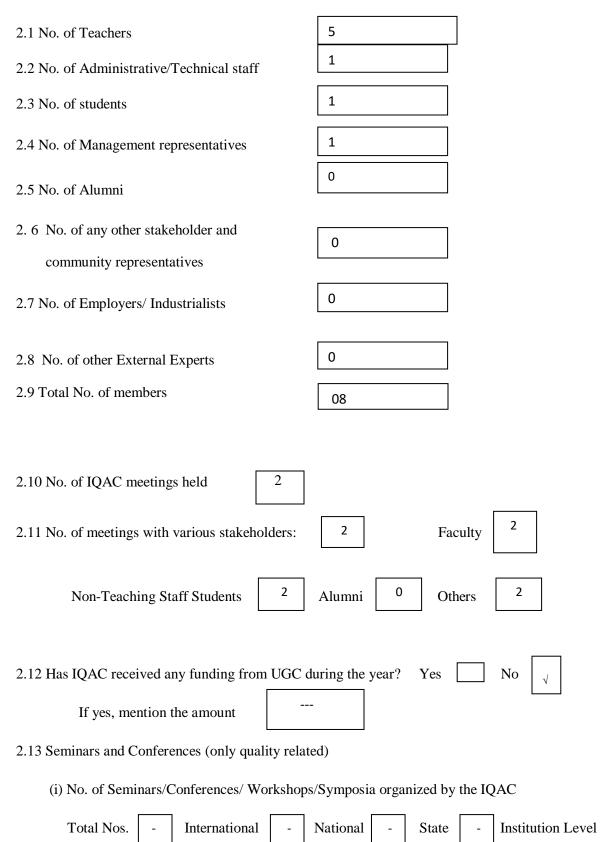
i.	AQAR 2016-17 submitted to	NAAC on30/12 / 2018	(DD/MM/YYYY)
ii.	AQAR		_(DD/MM/YYYY)
iii.	AQAR		(DD/MM/YYYY)
iv.	AQAR		(DD/MM/YYYY)

1.9 Institutional Status

University	State Central Deemed Private
Affiliated College	Yes V No
Constituent College	Yes No 🗸
Autonomous college of UGC	Yes No 🗸
Regulatory Agency approved In	stitution Yes No \checkmark
(eg. AICTE, BCI, MCI, PCI, NC	I)
Type of Institution Co-educa	tion V Men Women
Urban	Rural J Tribal
Financial Status Grant-in	n-aid $$ UGC 2(f) $$ UGC 12B $$

Grant-in-aid + Self Finan	ncing T	otally Self-financing]
1.10 Type of Faculty/Programme			
Arts 🗸 Science Commerce	ce Law	PEI (Phys Edu)
TEI (Edu) Engineering Hea Others (Specify) -	alth Science	Management	
1.11 Name of the Affiliating University (for the Co	olleges)	Hemchandracharya No University, Patan	orth Gujarat
1.12 Special status conferred by Central/ State Gov	vernment UG	C/CSIR/DST/DBT/ICM	R etc
Autonomy by State/Central Govt. / University	-		
University with Potential for Excellence	-	UGC-CPE	-
DST Star Scheme	-	UGC-CE	-
UGC-Special Assistance Programme	-	DST-FIST	-
UGC-Innovative PG programmes	-	Any other (Specify)	-
UGC-COP Programmes	-		

2. IQAC Composition and Activities



-

(ii) Themes	

2.14 Significant Activities and contributions made by IQAC

•	Preparing AQAR
•	Monitoring Quality of Education
•	Planning for the academic year and implementation

2.15 Plan of Action by IQAC/Outcome

The plan of action chalked out by the IQAC in the beginning of the year towards quality enhancement and the outcome achieved by the end of the year *

Plan of Action	Achievements
Every year in the beginning of the new academic year, the analyses of the results are done	On the basis of the analyses weak sections are found out and the teachers are informed regarding it for necessary steps.
Discussion regarding change syllabus in different subjects is done.	Related teachers are informed regarding change in syllabus in the beginning of new academic year.
List of subject wise books to be purchased is prepared and submitted to the librarian	The librarian places the order of the new books.
Formation / co-ordination of diff. Committees and work allocation.	The co-ordinators of different committees are given the responsibilities of the committee for the academic year.

Please see ANNEXURE IV

* Attach the Academic Calendar of the year as Annexure.

2.15 Whether the AQAR was placed in statutory body Yes \checkmark No	
Management Syndicate Any other body -	
Provide the details of the action taken	
-Yes, in the meeting with management, the AQAR has been submitted, discussed and the management has given promise to satisfy the needs of the institutions mentioned in AQAR.	

Criterion – I

<u>1. Curricular Aspects</u>

1.1 Details about Academic Programmes

Level of the Programme	Number of existing Programmes	Number of programmes added during the year	Number of self-financing programmes	Number of value added / Career Oriented programmes
PhD	-	-	-	-
PG	-	-	02	-
UG	03	-	-	-
PG Diploma	-	-	-	-
Advanced Diploma	-	-	-	-
Diploma	-	-	-	-
Certificate	-	-	-	-
Others	-	-	-	-
Total	03	-	02	-

Interdisciplinary	-	-	-	-
Innovative	-		-	-

1.2 (i) Flexibility of the Curriculum: CBCS/Core/Elective option / Open options (ii) Pattern of Programmes:

Pattern	Number of programmes
Semester	03 (B.A.) + 02(M.A.)
Trimester	-
Annual	-

1.3 Feedback from stakeholders* (On all aspects)	Alumni	-	Parents	-	Employers	\checkmark	Students	\checkmark
Mode of feedback :	Online	-	Manual	\checkmark	Co-operatin	g scho	ols (for PEI)	-

Please see ANNEXURE III

*Please provide an analysis of the feedback in the Annexure

1.4 Whether there is any revision/update of regulation or syllabi, if yes, mention their salient aspects.

06

1.5 Any new Department/Centre introduced during the year. If yes, give details.

PG Course M.A. continue in History, Gujarati subjects.

Criterion – II

2. Teaching, Learning and Evaluation

2.1 Total No. of permanent faculty

Total	Asst. Professors	Associate Professors	Professors	Others
11	05	06	-	01- Part-
				time

2.2 No. of permanent faculty with Ph.D.

2.3 No. of Faculty Positions Recruited (R) and Vacant (V) during the year

Asst.		Associ		Profes	ssors	Other	S	Total	
Profes	ssors	Profess	sors						
R	V	R	V	R	V	R	V	R	V
04	01	06	0	0	0	1	0	12	0

2.4 No. of Guest and Visiting faculty and Temporary faculty



2.5 Faculty participation in conferences and symposia:

No. of Faculty	International level	National level	State level
Attended	3	08	02
Presented papers	3	08	02
Resource Persons	0	0	01

2.6 Innovative processes adopted by the institution in Teaching and Learning:

-Coaching for competaitive Examination

-Weekly Test

- 'Saptadhara' -Seven Divisions for various activities
- -Continuous evaluation
- -Computer Basic Course
- -Celebration of Yoga Day

- 2.7 Total No. of actual teaching days 180 during this academic year
- 2.8 Examination/ Evaluation Reforms initiated by the Institution (for example: Open Book Examination, Bar Coding, Double Valuation, Photocopy, Online Multiple Choice Questions)

Theory + MCQ

0

- 2.9 No. of faculty members involved in curriculum 0 BOS-01 restructuring/revision/syllabus development as member of Board of Study/Faculty/Curriculum Development workshop
- 2.10 Average percentage of attendance of students
- 2.11 Course/Programme wise distribution of pass percentage :

Title of the Programme	Total no. of students	Division					
	appeared	Distinction %	I %	II %	III %	Pass %	
Sem-6	189	4.76%	16.93%	2.64%	31.74%	56.07%	
M.A.SemIV	30	76.66%	13.33%		10%	100%	

2.12 How does IQAC Contribute/Monitor/Evaluate the Teaching & Learning processes :

-Feed back analyses, result, discussion with teachers

- Helps in academic planning / implementation

- Recommends related Books / Reference Books / ICT etc.



2.13 Initiatives undertaken towards faculty development

Faculty / Staff Development Programmes	Number of faculty benefitted
Refresher courses	0
UGC – Faculty Improvement Programme	0
HRD programmes	0
Orientation programmes	0
Faculty exchange programme	0
Staff training conducted by the university	0
Staff training conducted by other institutions	0
Summer / Winter schools, Workshops, etc.	0
Others: Seminars / Conference	13

2.14 Details of Administrative and Technical staff

Category	Number of Permanent Employees	Number of Vacant Positions	Number of permanent positions filled during the Year	Number of positions filled temporarily
Administrative Staff	8	6	-	-
Technical Staff	-	-	-	-

Criterion – III

3. Research, Consultancy and Extension

3.1 Initiatives of the IQAC in Sensitizing/Promoting Research Climate in the institution

-Recommendation for reference books

-Encouragement for research work

-Publication of Research articles in various journals and magazines

3.2 Details regarding major projects

	Completed	Ongoing	Sanctioned	Submitted
Number	-	-	-	-
Outlay in Rs. Lakhs	-	-	-	-

3.3 Details regarding minor projects

	Completed	Ongoing	Sanctioned	Submitted
Number	-	-	-	-
Outlay in Rs. Lakhs	-	-	-	-

3.4 Details on research publications

	International	National	Others
Peer Review Journals	00	01	-
Non-Peer Review Journals	-	00	02
e-Journals	-	-	-
Conference proceedings	-	-	00

3.5 Details on Impact factor of publications:

Range _ Average	-	h-index _	Nos. in SCOPUS	-	
-----------------	---	-----------	----------------	---	--

3.6 Research funds sanctioned and received from various funding agencies, industry and other organizations

Nature of the Project		Duration Year	Name of the funding Agency	Total grant sanctioned	Received
Major projects		-	-	-	-
Minor Projects		-	-	-	-
Interdisciplinary Pro	ojects	-	-	-	-
Industry sponsored		-	-	-	-
Projects sponsored l University/ College		-	-	-	-
Students research pr (other than compuls the University)		-	-	-	-
Any other(Specify)		-	-	-	-
		_	_	_	_
Total 7 No. of books published	i) With IS	SBN No.	_ Chapters	s in Edited Boo	ks _
	ii) Withou	ıt ISBN No.		s in Edited Boo	ks _
7 No. of books published 3 No. of University Depa	ii) Withou	ut ISBN No. eiving funds		s in Edited Boo DST-FIST	ıks _
7 No. of books published 3 No. of University Depa	ii) Withou rtments reco	ut ISBN No. eiving funds			
7 No. of books published 3 No. of University Depa	ii) Withou rtments reco UGC-SAP	ut ISBN No. eiving funds		DST-FIST	- e/funds -

-

3.10 Revenue generated through consultancy

3.11 No. of conferences

organized by the Institution

Level	International	National	State	University	College
Number	-	01	-	-	-
Sponsoring	-		-	-	-
agencies		College			

3.12 No. of faculty served as experts, chairpersons or resource persons

02

3.13 No. of collaborations	-	International	-	National	-	Any other	-
3.14 No. of linkages created d	uring t	his year	-				

3.15 Total budget for research for current year in lakhs :

From Funding agency	-	From Management of University/College	-
Total	-		

3.16 No. of patents received this year

Type of Patent		Number
National	Applied	-
Inational	Granted	-
International	Applied	-
International	Granted	-
Commercialised	Applied	-
Commerciansed	Granted	-

3.17 No. of research awards/ recognitions received by faculty and research fellows Of the institute in the year.

Total	International	National	State	University	Dist	College
-	-	-	-	-	-	-

3.18 No. of faculty from the Institution who are Ph. D. Guides and students registered under them

	02	
	06	
+ho	Institutio	

01

3.19 No. of Ph.D. awarded by faculty from the Institution

3.20 No. of Research scholars receiving the Fellowships (Newly enrolled + existing ones)

_

		~~~~				1	
JRF	-	SRF	-	Project Fellows	-	Any other	-

3.21 No. of students Participated in NSS events:

University level	-	State level	-
National level	-	International level	-

3.22 No. of students participated in NCC events:

		Univ	ersity level	-	State lev	vel	22
		Natio	onal level		Internati	onal level	-
3.23 No. of Awards won in	NSS:		L				
		Unive	ersity level	-	State lev	el	-
		Natio	nal level	-	Internatio	onal level	-
3.24 No. of Awards won in	NCC:		L				
		Unive	ersity level	-	State lev	el	-
		Natio	nal level	]	Internatio	onal level	-
3.25 No. of Extension activity	ties organized						
University forum	- C	ollege forum	-				
NCC	02 N	SS	03	Any o	other	01	

3.26 Major Activities during the year in the sphere of extension activities and Institutional Social Responsibility

- NCC/NSS Orientation Programme
- Thalassemia check up camp
- NSS one day camp at Polo forest
- Cleanliness Drive in the Campus
- Tree plantation Programmee
- Celebration of Yoga Day

- AIDS Awareness Programme
- Voter Day celebration
- Lecture on Women Empowerment

## Criterion – IV

## 4. Infrastructure and Learning Resources

4.1 Details of increase in infrastructure facilities:

Facilities	Existing	Newly created	Source of Fund	Total
Campus area	-	26204sq.meter	Local	26204
			Management	Sq.meter
Class rooms	09	-	Local	593.16
			Management	Sq.meter
Laboratories	01	-	-	50.76
				Sq.meter
Seminar Halls	01	-	-	259.57
				Sq.meter
No. of important equipments purchased ( $\geq$ 1-0 lakh) during the current year.	30	-	UGC	30
Value of the equipment purchased during the year (Rs. in Lakhs)	-	-	-	-
Others	-	-	-	-

### 4.2 Computerization of administration and library

- Fully computerised administration and library
- Online enrolment, online exam form filing and results
- Online Scholarship forms

## 4.3 Library services:

	Exi	sting	Newly added		Total		
	No.	Value	No.	Value	No.	Value	
Text Books	2381	398551	-	-	2381	398551	
Reference Books	9554	2190191	94	80180	9648	2270371	
e-Books							
Journals			25	7855			
e-Journals							
Digital Database							
CD & Video	75						
Others (specify)	390						

4.4 Technology up gradation (overall)

	Total Computers	Computer Labs	Internet	Browsing Centres	Computer Centres	Office	Depart -ments	Others
Existing	10	25	7	-	01	5	-	-
Added	-		-	-		-	-	-
Total	10	25	7	-	01	5	-	-

4.5 Computer, Internet access, training to teachers and students and any other programme for technology upgradation (Networking, e-Governance etc.)

-Orientation of the students and faculty regarding computer, net access , Inflibnet

- 4.6 Amount spent on maintenance in lakhs :
  - i) ICT
  - ii) Campus Infrastructure and facilities
  - iii) Equipments
  - iv) Others

4.431	
0.20	

Total :	4.631
---------	-------

# Criterion – V 5. Student Support and Progression

5.1 Contribution of IQAC in enhancing awareness about Student Support Services

-Orientation of the students regarding NCC,NSS,Library service and various departments

-Awareness about Yoga, AIDS, Scholarship, Thallesemiya, Test

-Remedial coaching, SCOPE Exam

5.2 Efforts made by the institution for tracking the progression

-Monitoring, Evaluating, encouraging the staff involved in different activities.

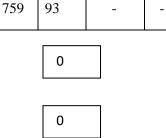
PG

-Budget allocation for co-curricular and extra activities.

UG

- 5.3 (a) Total Number of students
  - (b) No. of students outside the state

(c) No. of international students



Ph. D.

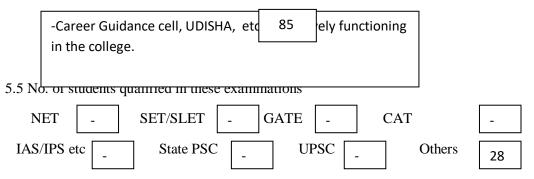
Others



	Last Year							]	This Ye	ar	
General	SC	ST		Physically Challenged		General	SC	ST	OBC	Physically Challenged	Total
137	287	140	199	00	763	149	250	133	227	00	759

Demand ratio 100% Dropout 9%

5.4 Details of student support mechanism for coaching for competitive examinations (If any)



5.6 Details of student counseling and career guidance

•	
	in the beginning of new academic year, for competitive exams etc. They are also
	counseled for joining various co-curricular and extra-curricular activities.
	Moreover, slow learners and advances learners are given special treatment.
•	NCC and NSS orientation

• Competative examination coaching is arranged

No. of students benefitted

80

## 5.7 Details of campus placement

	Off Campus		
Number of Organizations Visited	Number of Students Participated	Number of Students Placed	Number of Students Placed
-	-	-	18

## 5.8 Details of gender sensitization programmes

٠	Lectures to create awareness on Gender equality
٠	Women's cell
٠	Law and Rights awareness lecture for women

#### 5.9 Students Activities

# 5.9.1 No. of students participated in Sports, Games and other events

	State/ University level	40	National level	05	International level	
	No. of students participa	ited in cul	tural events			
	State/ University level	04	National level	-	International level	-
5.9.2	No. of medals /awards v	von by stu	dents in Sports,	Games and	l other events	
Sports	: State/ University level	01	National level	-	International level	-
Cultura	l: State/ University level	-	National level	-	International level	-

# 5.10 Scholarships and Financial Support

	Number of students	Amount
Financial support from institution	-	-
Financial support from government	387	1015260
Financial support from other sources	-	-
Number of students who received International/ National recognitions	-	-

# 5.11 Student organised / initiatives

Fairs	: State/ University level	-	National level	-	International level	-
Exhibitio	n: State/ University level	-	National level	-	International level	-

05

5.12 No. of social initiatives undertaken by the students

5.13 Major grievances of students (if any) redressed: ______

## **Criterion – VI**

# 6. Governance, Leadership and Management

## 6.1 State the Vision and Mission of the institution

Vision	
1	To provide higher–education to the youth of rural, interior and
	surrounding areas.
2	To develop overall balanced and healthy personality of students to contribute National
	development.
3	To encourage women students for higher Education.
4	To enhance and to improve the quality and the standard of education.
Missio	n
1	To encourage maximum students for higher education.
2	To make overall development of students through educational and co-curricular
	activities.
3	To set up programmes to develop Social and National awareness.
4	Continuous monitoring to improve the quality and the standard of education.

#### 6.2 Does the Institution has a management Information System

Yes, the institute has MIS system which provides information regarding the institutional activities regularly.

6.3 Quality improvement strategies adopted by the institution for each of the following:

## 6.3.1 Curriculum Development

University designed curriculum is accepted. Two faculties are members of 'Board of

-Academic diary

-Planning taking into consideration the current trends.

-Weekly test system

-Feedback system

## 6.3.3 Examination and Evaluation

-Internal Examination system

- Continuous evaluation

- Test with MCQ, book review, assignment

## 6.3.4 Research and Development

- Participation in seminar, conference, workshop
- Purchase of Research related books / reference books

- Research projects

-Publication of Articles in journals, magazines

## 6.3.5 Library, ICT and physical infrastructure / instrumentation

- Separate cabin for the librarian.

- Collection of CDs/ VCDs and Computer, Net, Printer, Scanner

-SOUL software in library

- Timely checking of infrastructure of the institution

## 6.3.6 Human Resource Management

- Infrastructure development through donors.

-As per norms of Gujarat government 04 Assistance Lecturers were appointed this year.

-As per norms of HNG University, Patan.

6.3.8 Industry Interaction / Collaboration

-Collaboration with Rotary Club

- Collaboration with Red -Cross Society

## 6.3.9 Admission of Students

- Admission Committee helps/guidance

- Broacher giving complete information

- Online enrolment system

6.4 Welfare schemes fo	r
------------------------	---

Teaching	Co-operative Society
Non teaching	Co-operative Society
Students	Books on Library Ticket

6.5 Total corpus fund generated

 1

6.6 Whether annual financial audit has been done

Yes	$\checkmark$	No	
-----	--------------	----	--

Audit Type	External		Internal	
	Yes/No	Agency	Yes/No	Authority
Academic	No	-	No	-
Administrative	Yes	Gujarat Govt.	Yes	C.A.

6.7 Whether Academic and Administrative Audit (AAA) has been done?

6.8 Does the University/ Autonomous College declares results within 30 days?

For UG Programmes	Yes No √
For PG Programmes	Yes No 🗸

6.9 What efforts are made by the University/ Autonomous College for Examination Reforms?

- Continuous evaluation system
-Assignment, Class seminar, project work
- MCQs

6.10 What efforts are made by the University to promote autonomy in the affiliated/constituent colleges?

-As per rules of affiliated University, HNGUniversity, Patan

6.11 Activities and support from the Alumni Association

- Encourage students by providing fund for various students' activities

-Support NSS activities, Annual Day celebration

6.12 Activities and support from the Parent – Teacher Association

- Encourage students for different activities through prizes, donations

6.13 Development programmes for support staff

- Special allowance

- Uniforms

6.14 Initiatives taken by the institution to make the campus eco-friendly

-Tree Plantation
-No use of plastic
- Place for water
- Dustbins, No use of plastic
- No smoking zone

#### **Criterion – VII**

## 7. Innovations and Best Practices

7.1 Innovations introduced during this academic year which have created a positive impact on the functioning of the institution. Give details.

-Weekly Test Method - Udisha Cell for career guidance and councelling -Competative Examination coaching -Computer Basic Course

7.2 Provide the Action Taken Report (ATR) based on the plan of action decided upon at the beginning of the year

- Committees & co-ordinations / work allocation

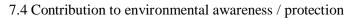
- Need base purchase of equipments & books.

-Implementation of 'Saptadhara' (Seven Divisions)

7.3 Give two Best Practices of the institution (please see the format in the NAAC Self-study Manuals)

- 1. Weekly Test (Annexure I)
- 2. Celebration of Annual Day and Prize Distribution to the Skilled (Annexure II)

## *Provide the details in annexure (annexure need to be numbered as i, ii,iii)



-Campus Cleanliness	
-Wall/Fencing around campus	
-Tree Plantation	
- No use of plastic	
7.5 Whether environmental audit was conducted?	Yes No V

7.6 Any other relevant information the institution wishes to add. (for example SWOT Analysis)

# ____

## 8. Plans of institution for next year

- NSS / NCC, curricular and co-curricular activities.
- To encourage more students to participate in competitive examinations
- Activitie iare divided in Seven Divisions called 'Sapta Dhara'.
- Assignment,Project work

Name

Mr.Dharmesh Mehta

prelita.

Name Dr.Nareshbhai R. Patel

28/01/2019

Signature of the Coordinator, IQAC

Signature of the Chairperson, IQAC

#### Annexure I

#### **Best Practice – I**

Title Of The Practice : Weekly Tests.

Majority of our college students are from rural and interior areas. The surrounding areas population is educationally, socially and economically backward. The students also work in the field or doing labor work for their livelihood. They don't have healthy educational environment at home. The institution started weekly test before two years. The aim of this test is to inspire and encourage them for regular educational work in every subject. The institution monitors their progress from the result of weekly tests in every subject. We take weekly test in and weekly test in Semester wise in each subject. After evaluation of these papers, the mark-sheets are displayed on the notice board. The weak students are given necessary suggestions and personal guidance by the teachers. The teachers take extra lectures. The intelligent students motivated by the teachers to read more reference books from the library. The students are provided necessary practice material also.

In the beginning we experienced less interest of students in these weekly tests but constant inspiration and guidance of teachers made the more students positive for weekly tests and number of students increased and participating enthusiastically by the time.

The institution and the students experienced positive performance and educational progress in the two internal examinations at college level. These tests help students to build their

***

confidence as well as educational quality. The students perform very excellent at university examinations. Our college results are higher than average results of university and the nearby institutions.

Almost 07 students achieved Distiction marks and 28students achieved First class percentage at Semester 6

The pass out result of M.A. at University examination was 100%%

24 students achieved Distiction marks and 06 students achieved First class at M.A. University examination.

The students need not pay any extra fee for these weekly tests. The institution bears expenses for this best practice. The institution provides necessary stationary like answer sheets for the tests to the students.

For more detail please contact Dr. P. R. Patel.

#### Annexure II

**Best Practice - 2** 

#### Title : Celebration of Annual Day and Prize Distribution to the Skilled Students.

Every year the institution celebrates 'Annual Day Function' with support of 'Students Council' The students gets opportunity to enhance their talent through various cultural performances on the stage among the dignitaries, villagers, parents, alumni, the members of trust and the present students. This day is organized in February month every year. The students take part in various activities like one act play, mime, folk dance, Garba, solo song ... etc. The cultural committee prepares the students for above performances and gives them enough practice for fifteen days before the celebration of annual day. The students come out with excellent performance on the stage. They get an excellent chance to perform their talent and enhance their abilities. They become more confident and they can perform better in the next year celebration with the previous experience of last year annual day celebration.

On the same day, the college celebrates the prize distribution ceremony for the clever and skilled students of the institution. The college distributes prizes, awards and trophies to the students who have special achievements in educational co-curricular, sports, N.S.S., N.C.C. activities. The students feel honored them through this kind of encouragement. They feel that their special achievements and skills are rewarded. They are important assets of the institution. During whole year the students try to perform better and better in academic, co-curricular and extra-curricular activities. The healthy competitive atmosphere is created among the students for better progress and better performance. So they come to college regularly and participate according to their skills and talent in various activities and programmes of the institution. The criterions for awarding the students are as follows;

The students who performed the best at university examinations last year, the first three students are awarded with trophies and certificates.

The students who performed the best in cultural programmes, N.S.S. and N.S.S. units activities are awarded with certificates and trophies.

The students who perform the best in sports and athletics at college level and at intercollegiate level are awarded with shields and certificates.

Sometimes the institution gets the donors to purchases shields and certificates for the students. If the donors are not available, the institution shoulders financial source on its own.

The institution is benefited from this ceremony. The college has got a kind of recognition among the villagers and the people of surrounding areas. They have good impression of the college. So the college easily gets more students for the first year. The students come regularly and practice and participate in various activities whole the year. So they get the overall development of their personality. The problem of indiscipline has been declined year after year. The students study sincerely and our college results are better than the average results of H.N.G.U and the nearby colleges. The five students achieved ranking under top ten students of the university ranking.

For more details Please contact Mr. T. D. Patel.

#### Annexure – III

#### A brief analysis of Feedback :

Last year the institution collected feedback from the students under specific formats. A brief analysis is as under.

#### 1. Students Feedback on Syllabus

Most of the students are satisfied with present syllabus of semester at undergraduate level. Almost 78 % students feel that the course has relevance to impart educational values. They are satisfied with the contents of the course for learning purpose.68 % of students are satisfied with relevance of material. 70% of students welcome revision of course.

#### 2. Student Feedback on Teachers.

The students are satisfied with the knowledge base of the teachers. 71% of the students find communication skills of the teachers are very convincing and effective during teaching – learning process. The teachers are successful to generate interest of the students in their subjects. 78 % of the students believe that the teachers happily welcome students for personal guidance after class-room work. The students suggested for some teachers to inculcate teaching-learning with original life episodes. The Principal discussed this topic with related teachers and convinced them to do it in the most positive way. All teachers got more than 81 % rating on overall impression from the students.

#### 3. Feedback from the students of Semester VI on overall impression of the institution :

Last year students positively responded on overall impression of the institution. 83% of students are satisfied with the teachers, infrastructure and overall activities of the institution. 60% of the students wish to go for P.G. course or for competitive examination after completion of B.A. course. Most of the students are satisfied up to 82 % from the present teaching staff. 82 % of students suggest that the teaching of syllabus by the teachers is almost covered before university examination in various subjects. 66 % of students prefer to meet the teachers to take guidance for educational purpose, and for competitive examinations. 50 % of students are willingly ready to join alumni association for providing service for the development of the institution. Most of the students are satisfied with the faculty members, library facility, sports activities, N.S.S, N.C.C programmes of the institution.

#### 4. Students' Programme Evaluation :

85 % of students take admission on the basis of available programmes and related information of the programmes. They suggested for the detail information of the institution, teachers, subjects, activities, fee structure... in one prospectus book. The principal and the staff members accepted this and published the prospectus book in March and distributed from June to the students for better understanding.

The most of the students are satisfied with the optional subjects. But they suggested starting computer course, and other skilled training programmes in the institution. From last two years embroidery training programme is organized for women students. The students suggest increasing new modern methods for teaching learning process. 78 % of the students are satisfied with the format of internal marking system and two internal tests. The out station students face difficulty to attend first lecture, and the last lecture due to late timings of bus services. The teachers provide academic flexibility to the students and they are allowed to attend first lecture if they are late in the college, due to the late timing of bus services.

## Annexure – IV

# Arts College, VADALI.

# Academic Calendar – 2014-15

June- 2017-18	-	Academic Term starts.
	-	Admission Process.
	-	Committees Meeting.
	-	Governing Body Meeting.
	-	Welcome-Day Sem I
July	-	Students - Representative Selection.
	-	N.S.S and N.C.C. Orientation.
	-	Tree Plantation.
	-	Save Water Program.
	-	Cultural Program.
August	-	Independence Day Celebration.
	-	Patriotic Song Competition.
	-	Reading Competition.

- Essay Competition.

September	-	Teacher's Day.
	-	N.S.S. One Day Program.
	-	G.K. Test.
	-	Gujarati Day.
	-	Bhadarvi Poonam Service Camp.
October -	Thalla	semia Check-up camp.
	-	Sanskrit Day.
	-	Traditional Day.
	-	Wall-paper Exhibition.
	-	Debate.
November	-	Semester Exam.
	-	Diwali Vacation.
	-	N.S.S. Annual Camp.
	-	Management-Staff Meeting.
December	-	Sports Day.
	-	History Day.
	-	Picnic One Day.
	-	Blood Donation Programme.

	-	Environment and Disaster Management.
January-08	-	New Year Celebration.
	-	Republic Day Celebration.
	-	Competition - Mehandi and Kesh Gunfan.
	-	Educational Tour.
February	-	Semester Examination.
	-	Examination Result.
	-	Work Shop.
	-	Annual Day and Prize Distribution.
March	-	Student Guidance
	-	Semester Exam.
April	-	Paper Examine ( Uni. Exam).
	-	Summer Vacation.
May	-	Summer Vacation.

------

# Abbreviations:

-	Career Advanced Scheme
-	Common Admission Test
-	Choice Based Credit System
-	Centre for Excellence
-	Career Oriented Programme
-	College with Potential for Excellence
-	Department with Potential for Excellence
-	Graduate Aptitude Test
-	National Eligibility Test
-	Physical Education Institution
-	Special Assistance Programme
-	Self Financing
-	State Level Eligibility Test
-	Teacher Education Institution
-	University with Potential Excellence
-	Union Public Service Commission

.....